Al-Imam Mohammad Ibn Saud Islamic University College of Science Department of Chemistry



Green and One-Pot, Synthesis of Hantzsch 1,4-Dihydropyridines Using Ball-Milling Solvent- Free Catalyst-Free Conditions.

A graduation research project

Submitted to the Department of Chemistry in partial fulfillment of the requirements for the completion of the degree of Bachelor of Science in Chemistry

By

Yousif Saeed Al Qahtani

Under supervision

of

Dr. Mohamed Ould M'hamed

Second Semester, May 2015

Table of Contents

Introduction	 1
Review of Literature	 2
Results and Discussion	 9
Spectral Data	 10
Conclusion	 12
Experimental Part	 13
References	 16

List of Tables

Table. 1 Synthesis of Hantzsch 1,4-	
dihydropyrimidines using ball milling	
solvent-free catalyst-free.	

List of Figures

	Figure I: IR spectrum of compound 4a in KBr
	Figure II: ¹ H NMR spectrum of compound 4a in CDCl ₃
12	Figure III: ¹³ C NMR spectrum of compound 4a in CDCl ₃

Acknowledgment

I would like to express my deepest appreciation to all those who provided me the possibility to complete this report. A special gratitude I give to my final project supervisor, **Dr. Mohamed Ould M'hamed**, for her guidance and constant supervision as well as for providing necessary information regarding the project & also for their support in completing the project.

Furthermore I would also like to acknowledge with much appreciation the crucial role of the head of chemistry department **Dr. Oumar K. Alduaij**, who gave the permission to use all required equipment and the necessary materials to complete this project.

I special thanks goes to all the staff of chemistry department for their kind cooperation and encouragement which help me in completion of this research project.

ملخص

يعالج هدا المشروع البحثي استخدام طريقة تحضير فعالة وصديقة للبيئة لبعض مشتقات البايريمين من خلال استخدام تقنية الطحن بواسطة الكرات. هده التقنية لها اهمية كبيرة لكونها اقتصادية، بسيطة، صديق للبيئة و كدالك تمكن من الصول علي مردود مرتفع للمركبات المنتجة.

ABSTRACT

A novel process for one-pot synthesis of Hantzsch 1,4-dihydropyridine derivatives was developed through ball milling under solvent-free and catalyst-free conditions. The proposed method is economical, simple, and eco-friendly and provides high yields.

INTRODUCTION

1,4-Dihydropyridines are an important class of heterocyclic compounds in drug and pharmaceutical fields [1–3]. Hantzsch 1,4-dihydropyridines exhibit various biological activities, such as antitumor, vasodilator, bronchodilator, hepatoprotective, antidiabetic, geroprotective, and anti-atherosclerotic [4,5]. Compounds containing 1,4-dihydropyridines can be applied to several drugs, such as nifedipine, which functions as calcium channel antagonists [6] and intermediates in the preparation of alkaloids of natural products [7].

Several methods have been reported for the synthesis of Hantzsch 1,4dihydropyridines under classical or modified conditions [8,9]. Nevertheless, the application of these methods with organic solvents and different catalysts leads to low yields of Hantzsch 1,4-dihydropyridines with long reaction durations. Scholars have also increasingly focused on reduction of any source of pollution. Thus, efficient, clean, and flexible synthesis methods must be developed.

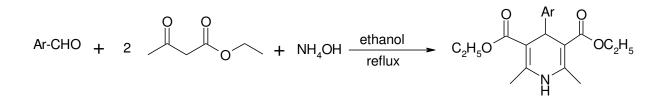
Solvent-less ball milling technique has been applied in organic synthesis because of its low cost, simplicity, and environment friendliness, as well as its ability to produce high yields.

The use of the ball milling technique in organic synthesis has gained increasing attention over the last decades [10,11]. Ball milling is used to synthesize various types of organic compounds for the preparation of phosphorus ylides [12], reductive benzylation of malononitrile [13], functionalization of Knoevenagel condensations [14], functionalization of fullerenes [15], coordination polymers [16], synthesis of nitrones [17], protection of diols/diamines [18], Suzoku-type reaction [19], synthesis of functionalized indan-1,3-diones [20], aldol reaction [21,22], Heck-type reactions [23,24], symmetrical and unsymmetrical thioureas [25], pyrano pyrimidine-dione synthesis [26], functionalized 2- amino-3-cyano-4H-pyrans [27], and synthesis of thioxo- and oxo-pyrimidine-5-carbonitriles [28].

This research applied ball milling to synthesize Hantzsch 1,4-dihydropyridines under solvent- and catalyst-free conditions.

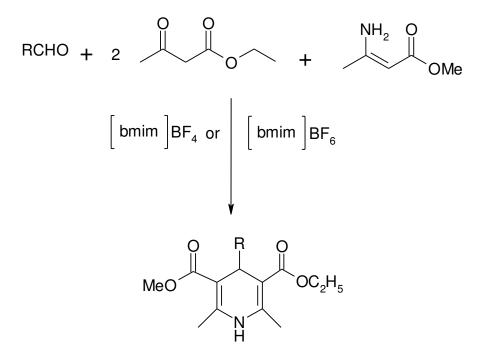
REVIEW OF LITERATURE

Hantzsch is the first to report the synthesis of 1,4-dihydropyridines via the condensation of aldehyde, ethyl acetoacetate, and ammonia salts in an alcohol reflux (Scheme 1) [29]. The reaction provided the desired products for a prolonged period of time and with low yields.



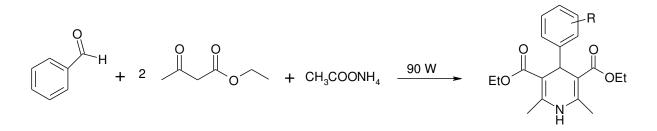
Scheme. 1 Synthesis of Hantzsch 1,4-dihydropyridines in ethanol reflux

Yadav et al. [30] developed a method to synthesize various 1,4-dihydropyridines and obtained satisfactory yields. The synthesis procedure involves the condensation of aldehyde, β -ketoester, and methyl 3-aminocrotonate in ionic liquids, such as 1-n-butyl-3-methylimidazolium tetrafluoroborate ([bmim]BF₄) or 1-n-butyl-3-methylimidazolium hexafluorophosphate ([bmim]PF₆) (Scheme 2).



Scheme. 2 Synthesis of Hantzsch 1,4-dihydropyridines in [bmim]BF₄ and [bmim]PF₆

A simple, eco-friendly, cost-effective, and green method was developed for the synthesis of various 1,4-dihydropyridines with excellent yields (85%–95%) (Scheme 3) [31]. This method involves placing a mixture of benzaldehyde, ethyl acetoacetate, and ammonium acetate in a domestic microwave oven at 90 W for 3–5 min.



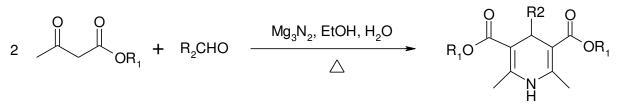
Scheme. 3 Facile one-pot condensation of 1,4-dihydropyridines

A simple one-pot four-component, green, and solvent-free condition was reported for the synthesis of 1,4-dihydropyridines (Scheme 4) [32]. The reaction produced the desired 1,4-dihydropyridines with high yields, and $AlCl_3 \cdot 6H_2O$ was used as a mild and effective catalyst at 60 °C.

$$H + 2 + CH_{3}COONH_{4} + CH$$

Scheme. 4 Synthesis of 1,4-dihydropyrimidines catalyzed by AlCl₃.6H₂O

Bridgwood et al. [33] synthesized 1,4-dihydropyridines via the condensation reaction of aldehyde, β -ketoester, and magnesium nitride (Mg₃N₂) as an ammonia source (Scheme 5).



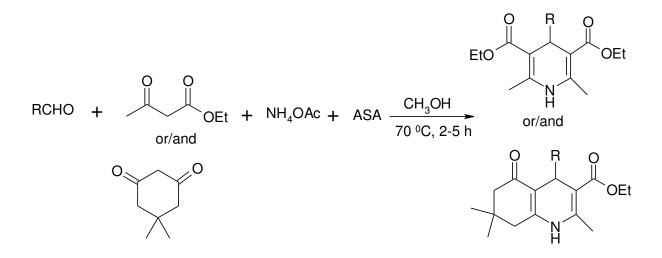
Scheme. 5 Synthesis of pyridine derivatives using (Mg₃N₂) as a source of ammonia

Harish et al. [34] also synthesized Hantzsch 1,4- dihydropyridines with good yields via the one-pot three component reaction of aldehydes, alkylacetoacetate, and ammonia in a methanol reflux (Scheme 6).

Ar-CHO + 2
$$O$$
 O H H_3 H H_3 H C_2H_5O H_5O C_2H_5 OC_2H_5

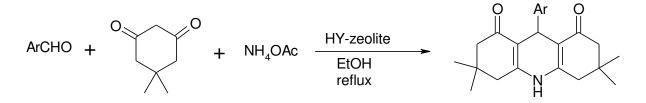
Scheme. 6 Synthesis of pyridine derivatives in methanol reflux

Arslan et al. [35] synthesized different 1, 4-dihydropyridines via the condensation reactions of aromatic aldehyde derivatives, ethyl acetoacetate/dimidone, and ammonium acetate in the presence of alumina sulfuric acid as a catalyst in methanol at the reflux temperature (Scheme 7).



Scheme. 7 Synthesis of different 1,4-dihydropyridines in the presence of ASA

Mamaghani et al. [36] also developed a method to synthesize 1,4-dihydropyridine derivatives at reaction times of 2.5 h to 3.5 h by reacting aromatic aldehyde derivatives, dimedone, and ammonium acetate in an ethanol reflux with HY-zeolite as an heterogeneous catalyst (Scheme 8).



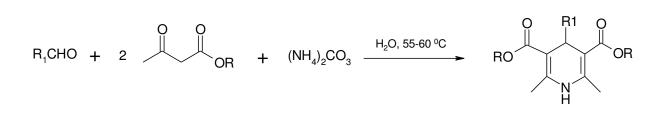
Scheme. 8 Synthesis of 1,4-dihydropyridines in the presence of HY-zeolite

Debache et al. [37] developed an effective one-step synthesis of Hantzsch 1,4dihydropyridines (Scheme 9). The different reactions were performed in an ethanol reflux at reaction times of 2 h to 5 h. The products were obtained with high yields by using triphenylphosphine as a catalyst via the three-component reaction of aromatic aldehydes, ethyl acetoacetate, and ammonium acetate.

Ar-CHO + 2
$$O$$
 O + AcONH₄ $\frac{PPh_3 (20 \text{ mol}\%)}{EtOH, \text{ reflux}, 2-5 \text{ h}} C_2H_5O$ O H_7 OC_2H_5

Scheme. 9 One-pot synthesis of 1,4-dihydropyridines using PPh₃ as catalyst

Tamaddon et al. [38] efficiently synthesized Hantzsch 1,4-dihydropyridines by using ammonium carbonate in water at 55 °C to 60 °C (Scheme 10). This method produced the Hantzsch products with higher yields than other methods. The authors mentioned that a competition was observed between the Biginelli and Hantzsch reactions with pyridine carbaldehydes.



Scheme. 10 Synthesis of Hantzsch 1,4-dihydropyridines using ammonium carbonate

Yadav et al. [39] described the synthesis of Hantzsch 1,4-dihydropyridines with good yields by using a lithium bromide catalyst for the three-component condensation reaction of

aldehyde derivatives, β -ketoester, and ammonium acetate in acetonitrile at room temperature (Scheme 11).

$$R_2$$
CHO + 2 OR_1 + NH_4 OAc H_4 H_4 OAc H_1 R_1 R_1

Scheme. 11 Synthesis of Hantzsch 1,4-dihydropyridines catalyzed by LiBr

The use of microwave irradiation for the synthesis 1,4-dihydropyridines has been described by Bandyopadhyay et al. [40]. The authors showed that the use of bismuth nitrate pentahydrate as a catalyst for the one-pot three-component reaction of aldehydes, 1,3-dicarbonyl compounds, and different amines/ammonium acetates under microwave irradiation provided the desired 1,4-dihydropyridines in a short time but with very high yields (Scheme 12).

$$R_{1}CHO + 2 \xrightarrow{O}_{R2} R_{2} + or \qquad H_{4}OAc \qquad MWI \qquad R_{2} \xrightarrow{NH_{4}OAc} R_{3}NH_{2} \qquad H_{3}NH_{2} \xrightarrow{MWI}_{(5 \text{ mol}\%)} R_{2} \xrightarrow{NH_{4}OAc} R_{2}$$

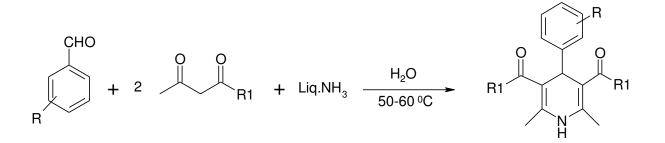
Scheme. 12 Condensation synthesis of 1,4-dihydropyrimidines under MWI

The one-pot condensation of aldehydes, acetoacetates, and ammonium acetate in ionic liquid n-butyl pyridinium tetrafluoroborate ([BPy][BF4]) produced the corresponding Hantzsch 1,4-dihydropyridines with good yields (Scheme 13) [41].

ArCHO + 2
$$O_{OR}$$
 + NH₄OAc $\frac{100-110 \circ C}{[BPy] [BF_4]}$ RO N_{H} OR

Scheme. 13 Synthesis of 1,4-dihydropyrimidines using [BPy] or [BF4] as ionic liquids

Makone et al. [42] developed an un-catalyzed and green method for the synthesis of 1,4-dihydropyridine derivatives (Scheme 14). The method consists of mixing aromatic aldehydes and β -dicarbonyl compounds in 10 mL and refluxing for 10 min to 15 min. The reaction mixture was then cooled, and liquid NH₃ was added to the reaction mixture. The reaction mixture was refluxed at 50 °C to 60 °C. This synthesis method provided the corresponding 1,4-dihydropyridines with high yields.



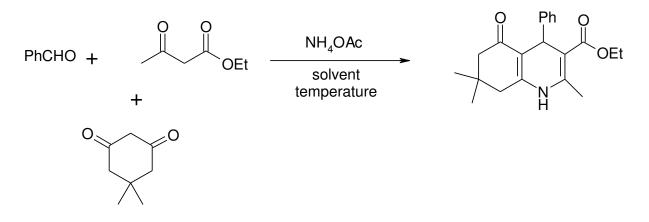
Scheme. 14 Green synthesis of 1,4-dihydropyrimidines under refluxed water

An efficient method to synthesize Hantzsch 1,4-dihydropyridines was also developed by Bhusare et al. [43] by applying 3-nitrophenylboronic acid as a catalyst for the one-pot coupling reaction of aldehyde derivatives, β -keto ester, and ammonium acetate at room temperature (Scheme 15).

RCHO + 2
$$O_{OR_1}$$
 + NH₄OAc $\xrightarrow{3-NBBA (1 \text{ mol}\%)}$ R₁O O_{R_1} OR₁

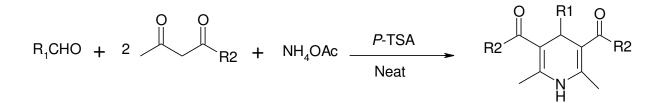
Scheme. 15 Effective synthesis of 1,4-dihydropyrimidines using 3-NBBA as catalyst

Ghadge et al. [44] further reported an efficient technique to synthesize differently substituted 1,4-dihydropyridines in deep eutectic solvents via the four-component reaction of benzaldehyde, ethyl acetoacetate, dimedone, and ammonium acetate under solvent-free conditions (Scheme 16). The synthesized products were obtained at very high yields, and minimal loss was observed in the activity of the deep eutectic solvents up to five recycles.



Scheme. 16 Four-component synthesis of 1,4-dihydropyrimidines using eutectic solvents

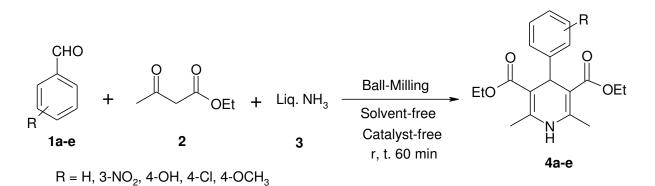
Hantzsch 1,4-dihydropyridine derivatives were synthesized via the multi-component coupling reaction of aldehydes, β -dicarbonyl compounds, and ammonium acetate for 5 min to 20 min by using *p*-toluenesulfonic acid as a catalyst without adding any solvent. All the products were synthesized with excellent yields (80%–96%) (Scheme 17) [45].



Scheme. 17 Multi-component of 1,4-dihydropyrimidines catalyzed by P-TSA

RESULTS AND DISCUSSION

As a continuation of our research on the applications of ball milling in organic synthesis [28], we report an eco-friendly, effective, and high-yield one-pot synthesis of Hantzsch 1,4-dihydropyrimidine derivatives. In this technique, aromatic aldehydes, ethyl acetoacetate, and ammonia are directly placed in a simple planetary ball mill under solvent-and catalyst-free conditions (Scheme 18).



Scheme . 18 One-pot synthesis of Hantzsch 1,4-dihydropyrimidines under ball milling Solvent-free catalyst-free

To optimize the conditions for the synthesis of Hantzsch 1,4-dihydropyrimidines, we placed benzaldehyde (0.01 mol), ethyl acetoacetate (0.02 mol), and ammonia (1 mL) (with a total mass of 3.26 g) in a tempered vial. We subsequently added 16.30 g of balls (ratio of the ball weight to the reagent weight is equal to 5) [28]. The progress of the reaction was monitored every 10 min of the milling cycle via thin-layer chromatography (TLC). The reaction was completed after 60 min. Similar conditions were applied to different reactions, and all the synthesized products were obtained in the same time.

The spectral data correspond to different synthesized products. Products **4a–e** (Table 1) show a characteristic single peak in the ¹H-NMR spectra at approximately 4.79–5.08 ppm (s, 1H). This peak corresponds to the proton of the sp³ carbon in the pyridine ring. The signal in the ¹³C-NMR spectra at approximately 38.05–40.12 ppm belong to the carbone sp³ in the pyridine ring.

 Table. 1 Synthesis of Hantzsch 1,4-dihydropyrimidines using ball milling solvent-free catalyst-free.

Entry	R	Product	Yield(%)
1	Н	4a	94
2	3-NO ₂	4b	96
3	4-OH	4c	92
4	4-Cl	4d	90
5	4-OCH ₃	4e	91

SPECTRAL DATA

The spectroscopic data for synthesized products in this chapter are recorded in the experimental part.

We provide for example the IR spectrum of the product 4a

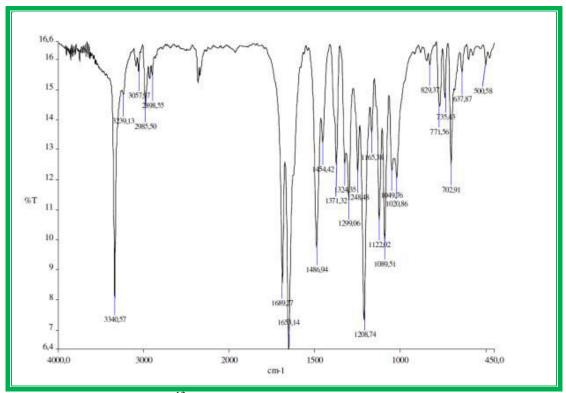


Figure I: ¹³C NMR spectrum of compound 4a in KBr

The 1 H NMR spectrum of the product 4a

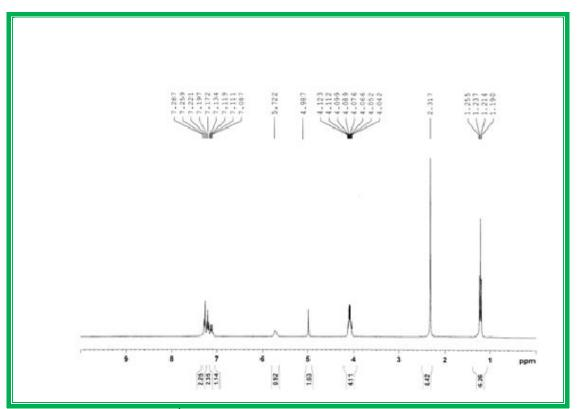


Figure II: ¹H NMR spectrum of compound 4a in CDCl₃

The ¹³C NMR spectrum as an example for the product **4a**

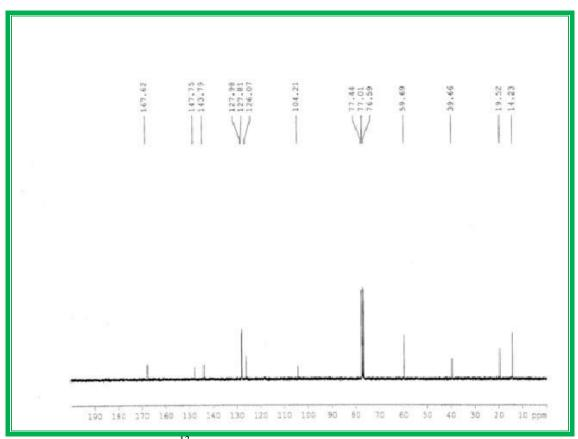


Figure III: ¹³C NMR spectrum of compound **4a** in CDCl₃

CONCLUSION

We described a simple, operational, and green one-pot synthesis of Hantzsch 1,4dihydropyrimidines (Table 1) by applying the ball milling technique. This economical and eco-friendly method can be used to synthesize all products in a short period of time and with high yields.

EXPERIMENTAL PART

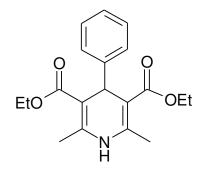
1. Materials and Techniques

The ball mill used in this study was a Planetary Micro Mill PULVERISETTE 7 classic line with 10 cm³ stainless steel vials. Melting points were determined using the Stuart Melting point apparatus SMP10. The IR spectra were obtained using an FT-IR-Tensor 27 spectrometer in KBr pellets. The ¹H and ¹³C NMR spectra were determined using a BRUKER 300 NMR spectrometer in CDCl₃ with TMS as the internal standard. Chemical shifts are expressed as δ ppm units. The progress of all reactions was monitored via TLC on silica gel 60 (Merck) by using a chloroform–ethanol system.

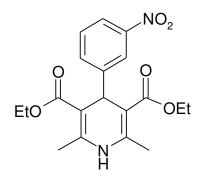
2. General Procedure for the Synthesis of Pyridine Compound 4a

A mixture of benzaldehyde (0.01 mol), ethyl acetoacetate (0.02 mol), and ammonia solution (1 mL) with a total mass equal to 3.26 g was placed in stainless steel vials with 16.30 g of stainless steel balls (12 mm in diameter). The vials were closed and then placed in a Planetary Micro Mill PULVERISETTE 7 classic line. Crude compound 4a was obtained after 60 min of milling time and purified via recrystallization in ethanol.

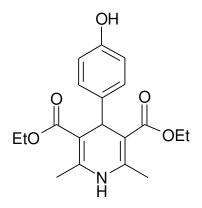
4a: Diethyl 2,6-dimethyl-4-phenyl-1,4-dihydropyridine-3,5-dicarboxylate. M.P.:159-161 ⁰C; IR (KBr): 3341, 2925, 1687, 1650, 1123, 738; 1H NMR (CDCl₃, 300MHz): δ 1.22(t, *J*=9.7Hz, 6H), 2.32(s, 6H), 4.06 (q, *J*=6Hz, 2H), 4.11(q, *J*=6.3Hz, 2H), 4.99(s, 1H), 5.72(s, 1H), 7.09-7.29 (m, 5H); 13C NMR (CDCl₃, 75MHz): δ 14.23, 19.52, 39.66, 59.69, 104.21, 126.07, 127.81, 127.98, 143.79, 145.75, 167.62.



4b: Diethyl 2,6-dimethyl-4-(3-nitrophenyl)-1,4-dihydropyridine-3,5-dicarboxylate. M.P.: 176-178 °C; IR (KBr): 3323, 2923, 1698, 1672, 1459, 1376, 1117, 786; 1H NMR (CDCl₃, 300MHz): δ 1.20(t, *J*=7.4Hz, 6H), 2.35(s, 6H), 4.06(q, *J*=8.4Hz, 2H), 4.10(q, *J*=8.7Hz, 2H), 5.08(s, 1H), 5.88(s, 1H), 7.36(t, *J*=7.9Hz, 1H), 7.63(d, *J*=7.8Hz, 1H,), 7.99(d, *J*=8.1Hz, 1H), 8.11(s, 1H); 13C NMR (CDCl₃, 75MHz): δ 14.19, 19.57, 39.94, 59.95, 103.32, 121.29, 123.08, 128.55, 134.47, 144.67, 148.14, 149.88, 167.08.

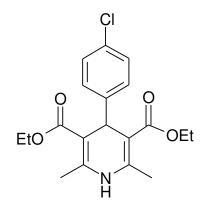


4c: Diethyl 4-(4-hydroxyphenyl)-2,6-dimethyl-1,4-dihydropyridine-3,5- dicarboxylate. M.P.: 241-243 °C ; IR (KBr): 1H NMR (CDCl3, 300MHz): δ 1.19(t, *J*=7.2Hz, 6H), 2.30(s, 6H), 4.03(q, *J*=6.6Hz, 2H), 4.08(q, *J*=6.3Hz, 2H), 4.89(s, 1H), 5.56(s, 1H), 6.63(d, *J*=8.7Hz, 2H), 7.10(d, *J*=8.4Hz, 2H), 9.84(s, 1H) ; 13C NMR (CDCl₃, 75 MHz): δ 13.85, 18.49, 38.05, 58.86, 103.11, 114.23, 128.40, 139.09, 144.17, 154.81, 167.51.

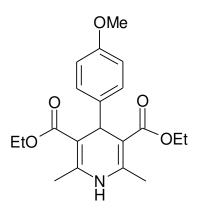


4d: Diethyl 4-(4-chlorophenyl)-2,6-dimethyl-1,4-dihydropyridine-3,5-dicarboxylate. M.P.: 156-157 °C; IR (KBr): 3358, 2987, 1695, 1651, 1118, 831; 1H NMR (CDCl₃, 300

MHz): δ 1.08(t, *J*=7.1Hz, 6H), 2.21(s, 6H), 3.94(q, *J*=8.7Hz, 4H), 4.79(s, 1H), 7.11(d, *J*=8.4Hz, 2H), 7.21(d, J=8.1Hz, 2H), 8.81(s, 1H); 13C NMR (CDCl₃, 75 MHz): δ 14.25, 18.32, 40.12. 59.17, 101.59,117.80, 127.91, 129.31, 130.51, 145.74, 147.20, 166.85.



4e: Diethyl 4-(4-methoxyphenyl)-2,6-dimethyl-1,4-dihydropyridine-3,5- dicarboxylate. M.P. : 161-163 °C ; IR (KBr): 1H NMR (CDCl3, 300MHz): δ 1.22(t, *J*=7.0Hz, 6H), 2.32(s, 6H), 3.75(s, 3H), 4.06(q, *J*=6.3Hz, 2H), 4.11(q, *J*=6.6Hz, 2H), 4.92(s, 1H), 5.61(s, 1H), 6.75(d, *J*=8.4Hz, 2H), 7.18(d, *J*=8.7Hz, ,2H); 13C NMR (CDCl₃, 75MHz): δ 14.27, 19.58, 38.76, 55.14, 59.68, 104.45, 113.20, 128.95, 140.32, 143.47, 157.90, 167.67.



REFERENCES

- [1] Reddy, G. M.; Shiradkar, M. and Chkravarthy, A. K. Chemical and Pharmacological Significance of 1,4-Dihydropyridines. Curr. *Org. Chem.* **2007**, *11*, 847-852.
- [2] Bossert, F.; Mayer, F. and Wehinger, E. 4-Aryldihydropyridines, a New Class of Highly Active Calcium Antagonists. Angew Chem. Int. Ed. Engl. **1981**, *20*, 762-769.
- [3] Janis, R. A. and Triggle, D. J. New developments in calcium ion channel antagonists. *J. Med. Chem.* **1983**, *26*, 775-7785.
- [4] Shan, R.; Velazquez, C. and Knaus, E. Syntheses, Calcium Channel Agonist–Antagonist Modulation Activities, and Nitric Oxide Release Studies of Nitrooxyalkyl 1,4-Dihydro-2,6-dimethyl-3-nitro-4-(2,1,3-benzoxadiazol-4-yl)pyridine-5-carboxylate Enantiomers, and Diastereomers. J. Med. Chem. 2004, 47, 254-261.
- [5] Kawase, M.; Shah, A.; Gaveriya, H.; Motohashi, N.; Sakagami, H.; Varga, and Molnar, A.
 3,5-dibenzoyl-1,4-dihydropyridines: synthesis and MDR reversal in tumor cells. J.
 Bioorg. Med. Chem. 2002, 10, 1051-1055.
- [6] Goldmann, S. 1,4-Dihydropyridines: Effects of Chirality and Conformation on the Calcium Antagonist and Calcium Agonist Activities. *Angew. Chem. Int. Ed. Engl.* 1991, 30, 1559-1578.
- [7] Wenkert, E.; Chang, C.; Chawla, H.; Cochran, D. Hagman, E.; King, J.; Orito, K. General methods of synthesis of indole alkaloids. 14. Short routes of construction of yohimboid and ajmalicinoid alkaloid systems and their carbon-13 nuclear magnetic resonance spectral analysis. J. Am. Chem. Soc. 1976, 98, 3645-3655.
- [8] Ohberg, L.; Wesman, J. An Efficient and Fast Procedure for the Hantzsch Dihydropyridine Synthesis under Microwave Conditions. *Synlett.* **2001**, 1296-1298.
- [9] Sabitha, G.; Reddy, G. S.; Reddy, C. S.; Yadav, J. S. A novel TMSI-mediated Synthesis of Hantzsch 1,4-dihydropyridines at Ambient Temperature. *Tetrahedron Lett.* **2003**, *44*, 4129-4131.
- [10] Chebanov, V. A.; Saraev, V. E.; Kobzar, K. M.; Desenko, S. M.; Orlov, V. D.; Gura, E. A. Synthesis and Rotamerism of 9,10-Diarylsubstituted 1,2,3,4,5,6,7,8,9,10-Decahydroacridine-1,8-Diones. *Chem. Heterocycl. Comp.* 2004, 40, 475-480.
- [11] Field, L. D.; Sternhell, S.; Wilton, H. V. Mechanochemistry of Some Hydrocarbons. *Tetrahedron*. 1977, 53, 4051-4062.
- [12] Kaupp, G. Waste-Free Large-Scale Syntheses Without Auxiliaries for Sustainable Production Omitting Purifying Workup. Cryst Eng Comm. 2006, 8, 794-804.

- [13] Balema, V.P.; Wiench, J. W.; Pruski, M.; Pecharsky, V. K. Mechanically Induced Solid-State Generation of Phosphorus Ylides and The Solvent-Free Wittig Reaction. J. Am. Chem. Soc. 2002, 124, 6244-6245.
- [14] Zhang, Ze.; Gao, J.; Xia, J.-J.; Wang, G.-W.; Solvent-free mechanochemical and one-pot reductive benzylizations ofmalononitrile and 4-methylaniline using Hantzsch 1,4-dihydropyridine as the reductant", Org Biomol Chem. 2005, 3, 1617-1619.
- [15] Kaupp, G.; Naimi-Jamal, M. R.; Schmeyers, J. Solvent-Free Knoevenagel Condensations and Michael Additions in The Solid State and in The Melt With Quantitative Yield. *Tetrahedron*, 2003, 59, 3753-3760.
- [16] Komatsu, K. The Mechanochemical Solid-State Reaction of Fullerenes. Organic Solid State Reactions, Topics in Current Chemistry, 2005, 245, 185-206.
- [17] Friščić, T.; Halasz, I.; Štrukilc, V.; Eckert-Maksićc, M. and Dinnebierd, R.
 E. Clean and Efficient Synthesis Using Mechanochemistry Coordination Polymers, Metal-Organic Frameworks and Metallodrugs. *Croat. Chem. Acta.* 2012, 3, 367–378.
- [18] Evlina, C.; Pierric, N.; Francesco, M. C.; Jean, M.; Federic, L. Solvent-Free Synthesis of Nitrones in A Ball-Mill. *Tetrahedron*. **2008**, *64*, 5569-5576.
- [19] Kaupp, G.; Naimi-Jamal, M. R.; Stepanenko, V. A. Waste-Free and Facile Solid-State Protection of Diamines, Anthranilic Acid, Diols, and Polyols With Phenylboronic Acid. Chem. Eur. J. 2003, 9, 4156-4160.
- [20] Etman, H. A., Metwally, H. M., Elkasaby, M. M., Khalil, A. M., Metwally, M. A. Green, Two Components Highly Efficient Reaction of Ninhydrin with Aromatic Amines, and Malononitrile Using Ball-Milling Technique. *American Journal of Organic Chemistry*. 2011, 1, 10-13.
- [21] Rodriguez, B.; Bruckmann, A.; Bolm, C. A Highly Efficient Asymmetric Organocatalytic Aldol Reaction in a Ball Mill. *Chem. Eur. J.* **2007**, *13*, 4710-4722.
- [22] Hernandez, J. G.; Juaristi, E. Efficient Ball-Mill Procedure in The 'Green' Asymmetric Aldol Reaction Organocatalyzed By (*S*)-Proline-Containing Dipeptides In The Presence Of Water. *Tetrahedron*. 2011, 67, 6953-6959.
- [23] Tullberg, E.; Schacher, F.; Peters, D.; Frejd, T. The Heck Reaction Under Ball-Milling Conditions. J. Organomet. Chem. 2004, 689, 3778-3781.
- [24] Tullberg, E.; Schacher, F.; Peters, D.; Frejd, T. Solvent-Free Heck-Jeffery Reactions under Ball-Milling Conditions Applied to the Synthesis of Unnatural Amino Acids Precursors and Indoles. *Synthesis*. 2006, 2006, 1183-1189.
- [25] Zhang, Z.; Wu, H. H. and Tan, Y. J. A simple and straightforward synthesis of phenyl isothiocyanates, symmetrical and unsymmetrical thioureas under ball milling. *RSC Adv.* 2013, 3, 16940-16944.

- [26] Mashkouri S. and Naimi-Jamal, M. R. Mechanochemical Solvent-Free and Catalyst-Free One-Pot Synthesis of Pyrano[2,3-d]Pyrimidine-2,4(1H,3H)-Diones with Quantitative Yields. *Molecules*. 2009, 14, 474-479.
- [27] Dekamin, M. G. and Eslami, M. Highly efficient organocatalytic synthesis of diverse and densely functionalized 2-amino-3-cyano-4H-pyrans under mechanochemical ball milling. *Green. Chem.* 2014, 16, 4914-4921.
- [28] Ould M'hamed, M., and Alduaij, O. K. An Efficient One-Pot Synthesis of New 2-Thioxo and 2-Oxo-Pyrimidine-5-Carbonitriles in Ball-Milling Under Solvent-Free And Catalyst-Free Conditions. *Phosphorus Sulfur and Silicon*. 2014, 189, 235–241.
- [29] Hantsch .A et.al. Hantzsch pyridine synthesis. Ann. Chem. 1882, 215, 1-81.
- [30] Yadav, J. S.; Reddy, B. V. S.; Basak, A. K.; Narsaiah, A. V. Green. Chem. 2003, 5, 60.
- [31] Sandeep A. Kotharkar, Devanand B. Shinde Ukrainica Bioorganica Acta 1 2006, 3–5
- [32] Saikat Das Sharma, Parasa Hazarika, Dilip Konwar Catalysis Communications. **2008**, *9*, 709–714.
- [33] Brigwood, K. L.; Veitch, E. G.; Ley, S. V. Org. Lett. 2008, 10, 3627.
- [34] D. R. Harish kumar, Nayeem Naira et.al. Asian journal of Chemistry. 2009, 6, 4357-4365.
- [35] Mustafa Arslan, Cuneyt Faydali, Mustafa Zengin, Mustafa k⁻uc, Uk⁻islamo⁻glu, Hulya Demirhan. *Turk. J. Chem.* **2009**, *33*, 769 774.
- [36] Mohammad Nikpassand, Manouchehr Mamaghani and Khalil Tabatabaeian *Molecules* **2009**, *14*, 1468-1474
- [37] Debache, A.; Ghalem, W.; Boulcina, R.; Bailfaitah, A.; Rhouti, S.; Carboni, B. *Tetrahedron. Lett.* **2009**, *50*, 5248.
- [38] Tamaddon, F.; Razmi, Z.; Jafari, A. A. Tetrahedron. Lett. 2010, 51, 1187.
- [39] Yadav, D. K.; Patel, R.; Srivastava, V. P.; Watal, G.; Yadav, L. D. S. Chin. J. Chem. 2011, 29, 118.
- [40] Bandyopadhyay, D.; Maldonado, S.; Banik, B. K.; Molecules. 2012, 17, 2643.
- [41] Wu, X. Y. Synth. Commun. 2012, 42, 454.
- [42] Makone, S. S. and Sandeep N. Niwadange. Der. Chemica. Sinica. 2012, 3, 1293-1296.
- [43] Adude, R. N.; Tigote, R. M.; Goswami, S. V. and Bhusare, S. R. 3-Nitrophenylboronic acid-catalyzed efficient one-pot synthesis of 1,4-dihydropyridines and polyhydroquinolines. *International journal of industrial chemistry*. 2012, 3:6

- [44] Pednekar, S.; Bhalerao, R. and Ghadge, N. One-pot multi-component synthesis of 1,4dihydropyridine derivatives in biocompatible deep eutectic solvents. J. Chem. Sci. 2013, 125, 615–621.
- [45] Esfahani, M. N.; Montazerozohori, M. and Maejo, R. R. Int. J. Sci. Technol. 2014, 8, 32-40